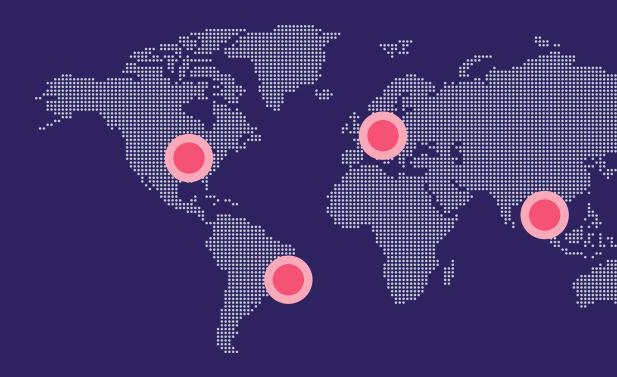
hiya



Global Call Threat Report

Insights into today's worldwide spam problem

Q4 2023





This is Hiya's fifth edition of the Global Call Threat Report. You can download the four other reports here.

Q3 2023 | Q2 2023 | Q1 2023 | Q4 2022

Index

Section one

Phone spam is a global problem

| Introduction and methodology | 2 |
|--------------------------------|----|
| Key findings | 4 |
| United States | 8 |
| Canada | 10 |
| United Kingdom | 12 |
| Spain | 14 |
| France | 16 |
| Germany | 18 |
| Brazil | 20 |
| Spam and fraud rates by region | 22 |
| The solution | 25 |
| | |

Section two

Top 10 US states

| Spam call rates in Q4 | 21 |
|-----------------------|----|
| Featured US state: | |
| Oklahoma | 29 |



Index

Section three

The state of spam calls by country (Countries are hyperlinked)

| Americas | | Europe | |
|---------------|----|----------------|----|
| Argentina | 31 | Austria | 50 |
| Brazil | 32 | Belgium | 51 |
| Canada | 33 | Czech Republic | 52 |
| Chile | 34 | Denmark | 53 |
| Mexico | 35 | Finland | 54 |
| Peru | 36 | France | 55 |
| Puerto Rico | 37 | Germany | 56 |
| United States | 38 | Greece | 57 |
| | | Hungary | 58 |
| Asia/Pacific | | Ireland | 59 |
| Australia | 39 | Italy | 60 |
| Hong Kong | 40 | Netherlands | 61 |
| India | 41 | Norway | 62 |
| Indonesia | 42 | Poland | 63 |
| Israel | 43 | Portugal | 64 |
| Malaysia | 44 | Slovakia | 65 |
| New Zealand | 45 | Spain | 66 |
| Philippines | 46 | Sweden | 67 |
| Singapore | 47 | Switzerland | 68 |
| Thailand | 48 | United Kingdom | 69 |
| Turkey | 49 | | |

Section one

Phone spam is a global problem

Billions of unwanted calls

Introduction

Worldwide, phone spam is a massive problem. In the fourth quarter of 2023, Hiya observed 7.3 billion unwanted calls globally. That's more than 81 million spam calls every day!

The volume of spam varies widely by country. For example, residents of the UK and Canada receive an average of 4 spam calls per person each month, while US residents get 15. If you live in Brazil, you can expect 24 spam calls each month!

Spam rates also vary widely by country. Here are examples of the percentage of unidentified incoming calls labeled as spam:

- Canada 22%
- UK 28%
- US 29%
- Brazil 44%
- France 47%

While some spam calls are merely annoying, fraud calls are intended to steal money or personal information. These, too, vary by country. Some fraud calls are seen worldwide — such as credit card scams, Amazon scams, and cryptocurrency scams — while others target specific countries. For example, HMRC tax scams are exclusive to the UK, Medicare scams are confined to the US, sweepstakes scams are big in Germany, and Canadians are bombarded with calls impersonating government officials.

On the horizon are Al-generated voice clone scams, which we are already starting to see in the first few weeks of 2024. Over the January 20 weekend, voters in New Hampshire received robocalls with a gen-Al faked voice of President Joe Biden telling them to skip the state's upcoming primary election. Hiya predicts these types of fraudulent calls will increase as the general election nears. And, as Al tools become more powerful and easily accessible, fraudsters will use Al to help create and distribute their scams.

To learn more about specific scams, see our Top 10 scams of the year below, and be sure to read the solution section to see how Hiya is using the latest technology to fight back against phone spam worldwide.

Billions of unwanted calls

Methodology

Hiya is in a unique position to measure phone spam around the world. Through its relationship with mobile device manufacturers and global downloads of the Hiya mobile app, Hiya has insight into spam calls in 39 countries. This report is based on a representative sample of calls observed during Q4 2023 on the Hiya Voice Security Network, which includes Samsung Smart Call enabled devices and the Hiya mobile app. In section two, which highlights the top 10 US states for spam, results are derived from the Hiya mobile app only, using data from users who have provided their US area code.

Spam is defined as unwanted calls, and includes both fraud calls and nuisance calls. The spam flag rate in this report represents calls that Hiya has identified and flagged as either "potential fraud" or "suspected spam." Spam ratios represent the number of unwanted calls from non-contacts, which are calls placed from numbers that are not in an individual's local address book. Hiya is constantly improving how it detects and flags nuisance and fraud calls, so fluctuations quarter to quarter do not necessarily indicate an increase or decrease in nuisance and fraud rates.

Graphs showing volumes of specific scams are based on user reports. When a call is received, Hiya users can tap a prompt to report the category of spam, and the user can leave a written comment. Keywords in those comments are used to measure the volume of the most common scams.

Busy holiday season — for scammers

The fourth quarter of the year is when the economy gears up for the busy holiday season. Spammers and scammers were busy too, bombarding consumers with unwanted calls and impersonating legitimate businesses. Scams related to package deliveries were especially popular during the holiday season in Q4, as were calls impersonating Amazon and other major retailers.

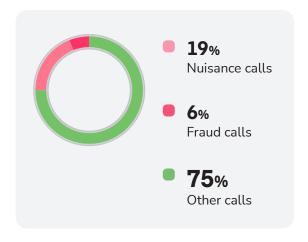
Spam calls increased from 6.55 billion in Q3 to 7.3 billion in Q4. Much of that increase is due to new users being added to the Hiya network, which expands our scope in flagging spam/ fraud calls, but there are also seasonal increases. For example, spam calls peaked the week of November 27, hitting a volume of 357 million calls that week. It's no wonder. Late November typically marks the kickoff of the holiday shopping season and scammers are there, ready to take advantage of unsuspecting consumers.

7.3B(Billion)

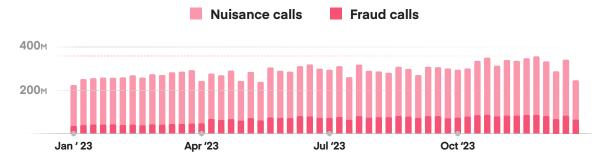
Global calls flagged as suspected spam in Q4 2023

81M_(Million)

Calls flagged as suspected spam per day



Incoming unwanted call volume - All countries

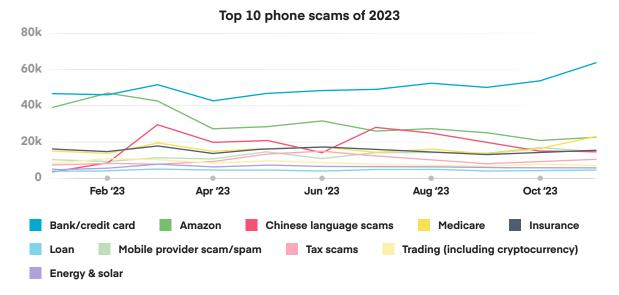


In 2023, spam calls peaked at 357 million calls during the week of November 27.

Top 10 phone scams of the year

Some phone scams feature agents dialing pre-selected individuals, while others are mass campaigns that blanket the world, often using recorded messages and automated dialers. Hiya is able to identify and measure these high-volume campaigns and track them over time.

Consumers worldwide using Hiya Protect can report unwanted calls and can leave a comment describing the call. Keywords in those comments are used to measure the volume of specific scams. Below are the world's 10 most common phone scams of 2023.



- Bank/credit card scams Financial scams are common throughout the world, and bank and credit card scams top the list. Often, the fraudster says there's a problem with your credit card or bank account and they will help you correct the problem — if you provide your account number and PIN number.
- 2. Amazon impersonators Amazon is one of the world's top retailers, so fraudsters making random robocalls have a good chance of reaching someone with an Amazon account.
 Amazon impersonators may say that they suspect an unauthorized purchase and they need your Amazon account number and password to clear up the matter.
- 3. Chinese language scams These scams begin with a robocall in Chinese that informs the recipient that there is some kind of legal problem and they need to press a button to speak to a representative of the Chinese Embassy, Chinese Consulate, or local police to avoid arrest.
- **4.** Medicare scams Although Medicare scams target US consumers 65 and over, they are so common that they rank as #4 worldwide. Often, the goal is to obtain the victim's Medicare number so the scammer can falsely bill the US government for medical services never rendered.

Top 10 phone scams of the year

- 5. Insurance scams Insurance scams run the gamut: auto insurance, life insurance, health insurance, and even burial insurance. Scammers may be selling a bogus policy or simply trying to extract personal information.
- **6.** Loan scams Hiya users report getting scam calls offering fraudulent personal loans, business loans, home loans, car loans, government loans, pre-approved loans, and student loan forgiveness.
- 7. Mobile phone provider impersonators Scammers pretend to be agents from one of several major mobile phone providers offering a new phone upgrade or a special rate on a phone contract. While some users report these as telemarketing calls, most report them as fraud, saying that the caller is trying to gather personal information.
- 8. Tax scams These scams are popular in many countries, with scammers impersonating tax agents to collect unpaid taxes or obtain personal information. There are HMRC scams in the UK, IRS scams in the US, and CRA scams in Canada.
- 9. Trading/investment scams (including cryptocurrency) Investment scams account for some of the largest monetary losses among phone scams. Whether it's stocks, real estate, or cryptocurrency, victims are lured by investments promising high returns, but they often lose much or all of the money they put in.
- 10. Solar/Energy Energy costs remained elevated throughout the year, and that brought out scammers trying to cash in on people's desperation to save on energy bills. Scammers offer solar panels, half-price energy bills, clean energy upgrades, government energy subsidies, and free energy price comparisons.

What we're watching in 2024

In addition to these high-volume mass campaigns, there are some scams that will never make the top 10 list. These are scams targeting individuals, often using personal information found online or on social media pages. One example is the "loved ones scam" where fraudsters pretend to be a grandchild, son, or daughter in trouble and in need of immediate financial help.

Even more frightening are Al-generated voice clone scams. Robocalls using cloned voices are already being used in political campaigns. One recent case involved a voice clone robocall of US President Joe Biden encouraging Democratic voters in New Hampshire not to vote in the primary election, but to instead save their votes for the upcoming general election in November.

As generative AI becomes more common in the coming year, Hiya will be keeping an eye out for these scams. And Hiya will continue to use its advanced Adaptive AI to fight against these scams of the future.

Country Trends



Wide world of spam

The number of spam calls received per person per month varies widely depending on what country you live in. Residents of Germany get 2 calls per month, while Brazillians get 24.



Most unwanted calls are nuisance, not fraud

The US has an enviable 1% fraud rate. Thanks to spam protection services, most fraud calls are blocked before they ever reach the consumer. Going into 2024, we predict a rise in AI-generated scam calls leading up to the presidential election.



UK residents receive 4 spam calls per person each month

UK residents receive fewer spam calls per month than in the US (4 in UK vs. 15 in US), but they receive a higher proportion of fraud calls. Common in Q4 were HMRC tax scams and Amazon imposter scams.



Canadians average ⅓ fewer spam calls than Americans

Canadians average only 4 spam calls per month — about a third of what Americans get. Popular in Canada are calls that impersonate Amazon, air duct cleaning companies, and government officials.





Highest spam rates in Europe

France and Spain have the highest spam rates in Europe, as they have the past four quarters. Bank scams are common in Spain, while energy-saving scams are frequent in France.



Germans receive just 2 spam calls per month

Germans receive much fewer unwanted calls compared to other countries: just 2 per month. Sweepstakes and PayPal scams are common in Germany.



Brazilians endure 24 spam calls per month

Brazilians receive an average of 24 spam calls per month. Bank scams were the most common type of phone scam in Brazil in Q4.

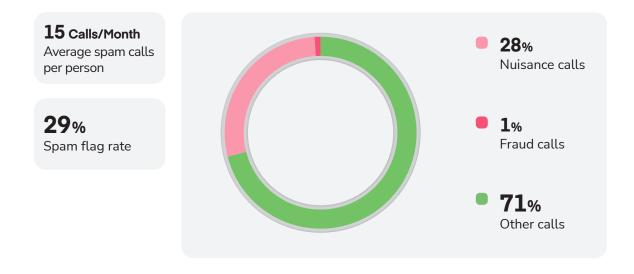
United States

POPULATION

324 Million

REGULATOR

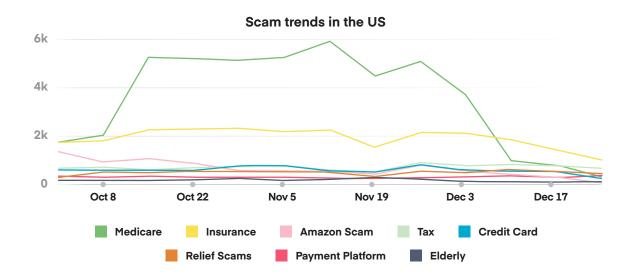
Federal
Communications
Commission
(FCC) (5)



Americans receive plenty of nuisance calls, but little fraud

Americans receive an average of 15 spam calls per month, which is higher than all the European countries listed in this report, but not as high as some countries in South America. The US's spam rate is a relatively high 29%, but interestingly, only 1% of those unwanted calls are fraud, giving it one of the lowest fraud rates in the world. Most of the fraud calls in the US are blocked by the carrier at the network level, so they never reach the recipient's phone.

United States



The most commonly reported scams in Q4 involved Medicare, insurance, taxes, Amazon, credit cards, relief (debt relief, tax relief, etc.) and payment platform apps such as Venmo, PayPal, Zelle and Cash App. Many users also reported that the scam call they received was preying on the elderly.

While many of these scams remained steady throughout the quarter, Medicare and health insurance scams spiked during the healthcare open enrollment period, which runs from late October to early December each year.

Q4 also saw news reports of victims being fooled by voice clones of their loved ones. Hiya expects these AI-generated scams will only increase in the coming year. There have already been examples of voice clone robocalls being used to influence the upcoming US presidential election.

United Kingdom

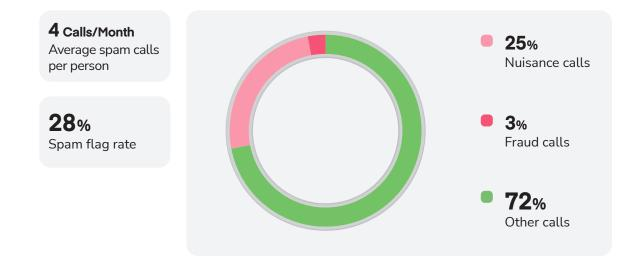


65 Million

REGULATOR

Office of Communication (Ofcom) ()

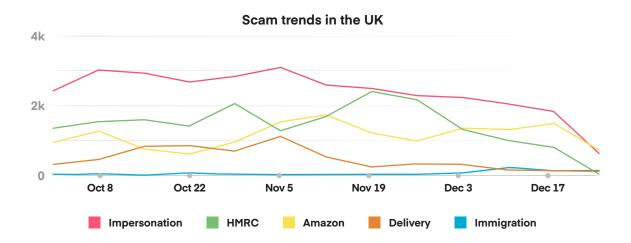
Information
Commissioner's
Office (ICO) (5)



28% of unidentified calls in the UK are spam

Although residents of the UK receive a relatively low number of spam calls each month (just 4 on average) the UK's spam rate from unidentified numbers is a relatively high 28%, and the rate of fraud calls is higher than in the US.

United Kingdom



Q4 included the holiday season, so delivery scams and Amazon scams were popular. With delivery scams, fraudsters pretend to be from Royal Mail or one of the major package delivery companies claiming a delivery requires additional postage and the recipient will need to pay immediately so the item can be delivered. Scammers impersonating the UK's tax agency, HMRC, may have pivoted to holiday scams in late November, as HMRC fraud took a sharp drop just as the holiday season began.

In December, Hiya users began reporting an increase in robocalls warning that their immigration visas had expired (even if they were life-long citizens). The robocall prompted recipients to press a number to speak to an immigration officer. UK news reports tell of a current scam targeting hopeful immigrants living in other countries. Upon paying upfront fees for phony travel visas, Ukrainians are promised sponsor families, and Nigerians are promised skilled worker permits. After they arrive at UK airports, victims discover they have been fooled.

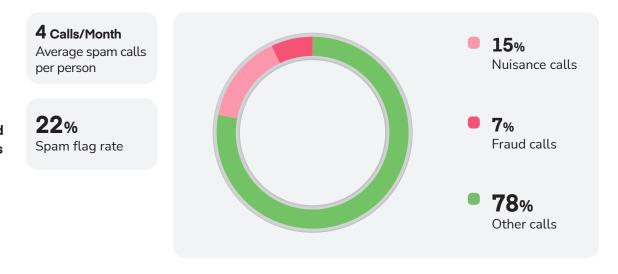
Canada

POPULATION

36 Million

REGULATOR

Canadian
Radio-television and telecommunications
Commission
(CRTC) (5)

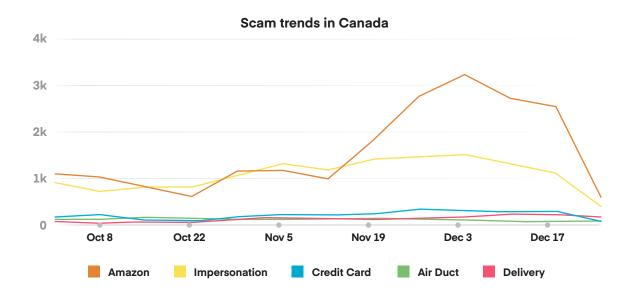


Canadians experience lower rates of spam

Of the seven countries with detailed analysis in this report, Canada has the lowest spam rate at 22%. Additionally, Canadians receive an average of just 4 spam calls per person per month, compared to 15 per month in the US.

That's not to say phone spam isn't a problem in Canada. Canada's proportion of fraud calls, 7%, is still much higher than the US's 1%.

Canada



Just as we saw in the UK, holiday-related fraud was popular in Q4. Package delivery and credit card scams were fairly consistent throughout the quarter, but Amazon scams took a huge jump in mid-November and then dropped off right after Christmas. Also in Q4, the colder weather provided fertile ground for air duct cleaning scams that have long plagued Canadian consumers.

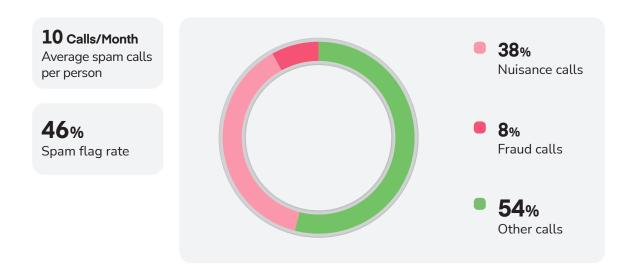
Spain

POPULATION

46 Million

REGULATOR

Comisión Nacional de los Mercados y la Competencia (CNMC)



Spain combines high rates of spam and fraud

In the past four quarters, Spain had the highest spam rate in Europe. In Q4, France's 47% spam rate narrowly edged out Spain's 46% rate. While Spaniards might be relieved, the proportion of spam calls that are fraud is still double that of France. Spain has a fraud rate of 8% compared to France's 4%. Only Sweden has a higher fraud rate in Europe.



Scam calls impersonating banks were the most-reported type of fraud in Spain during Q4. Insurance (seguros) scams came in a close second. Package (paquete) delivery and cryptocurrency (criptomonedas) scams were also common in Spain, as they are in many other countries.

Also making the list are family member scams (familia), where fraudsters pose as a daughter, son, grandchild, or other family member in trouble and in need of an urgent money transfer.

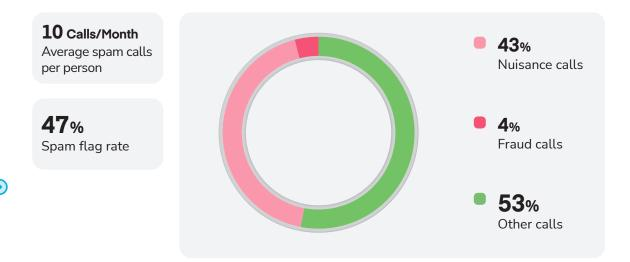
France

POPULATION

67 Million

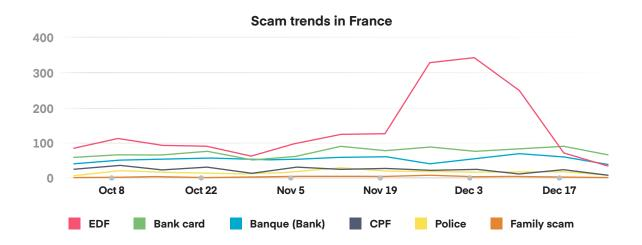
REGULATOR

Autorité de Régulation des Communications Électroniques des Postes (ARCEP)



France has highest spam rate in Europe

Residents of both France and Spain receive the same number of unwanted calls each month: an average of 10 per person. But in Q4, France overtook Spain as the European country with the highest spam rate, hitting 47%. That means that nearly half of the unidentified calls received in France were unwanted: either nuisance or fraud.



The most prolific phone scam in France in Q4 impersonated the French electric utility company EDF Energy. With this scam, imposters lure victims with government-funded energy subsidies, solar panel installation, and other schemes to save money on energy costs. Also popular were scams impersonating bank officials, and ploys to cheat citizens out of their Compte Personnel de Formation (CPF) funds, which are provided by the French government to pay for professional training courses.

The "Hello mom" scam that has been popular in Germany is now showing up in France. With this trick, the scammer pretends to be a son or daughter and sends an SMS message saying their phone is broken and requests to connect on WhatsApp. An urgent request for money soon follows.

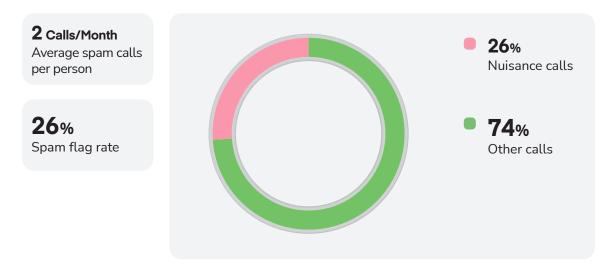
Germany

POPULATION

82 Million

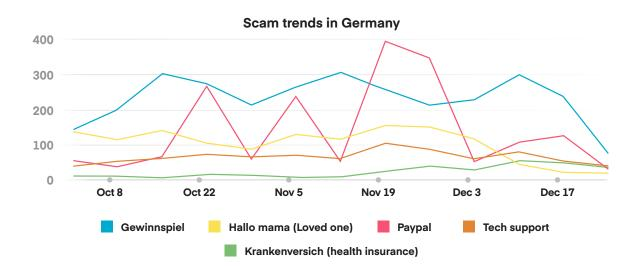
REGULATOR

Bundesnetzagentur (BNetzA) ()



Germans average just 2 spam calls per month

Of the seven featured countries in this report, Germany gets the fewest spam calls. Germans receive an average of only 2 spam calls per person per month.



Always popular in Germany are sweepstakes (gewinnspiel) scams, where fraudsters tell citizens they've won a large prize, but they need to pay taxes in order to claim the prize. Payment app scams are on the rise in many countries, and in Germany PayPal scams are popular. Toward the end of Q4 year there was a rise in scam calls selling private health insurance (krankenversich).

The "hallo mama" scam continues to make the rounds in Germany. The ploy begins with an SMS message saying, "Hello mama. I've lost my mobile phone. Please message me on WhatsApp at this number." If the conversation continues on WhatsApp, a request for money inevitably follows.

^{*} Hiya uses a single "spam" warning for both nuisance and fraud calls.

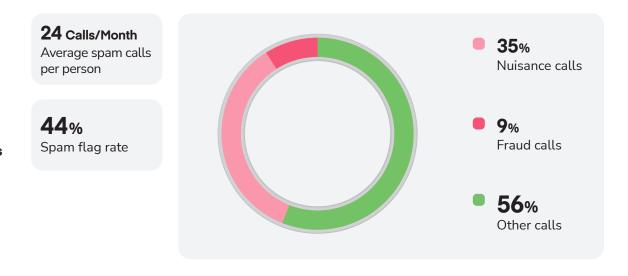
Brazil

POPULATION

206 Million

REGULATOR

Agência Nacional de Telecomunicações (Anatel)



Brazillians endure an average of 24 spam calls per month

Brazillians receive an average 24 spam calls per month. That's more than double the rate seen in the other six countries featured in this section. Nearly half of the unidentified calls in the country are spam (44%) and 9% of those unwanted calls are fraud.

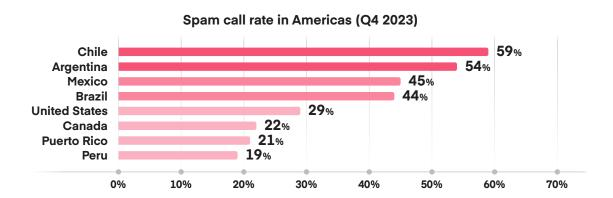


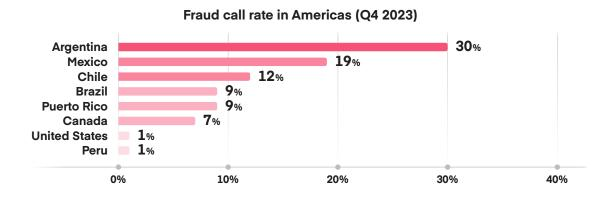
Hiya's data shows that banking scams were by far the most common type of phone scam in Brazil in Q4. Hiya users in Brazil tell of callers impersonating bank employees who ask the call recipient to confirm personal information and passwords. A security awareness group warns of the Brazilian Ghost Hand Attack, where fraudsters convince victims to download a mobile app to protect their account, then remotely take control of the phone — as if a ghost — and remove all the money in the account.

Loved ones scams are popular around the world and Brazil gets its share of these too. A call comes in from a distraught loved one saying "Mother I was robbed" or "Dad, I'm hurt, help me." The panicked parent or grandparent quickly wires money to the child and later discovers they've been scammed.

Americas

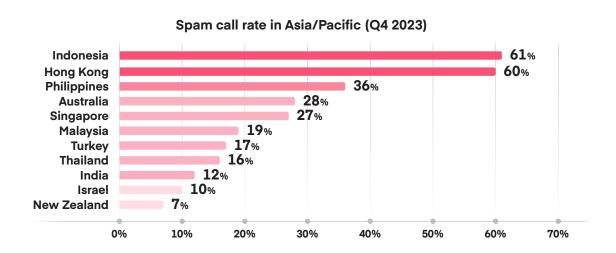
Chile tops the Americas with a 59% spam rate, while Argentina sees the highest proportion of fraud calls

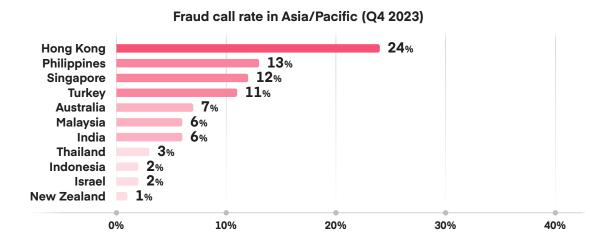




Asia/Pacific

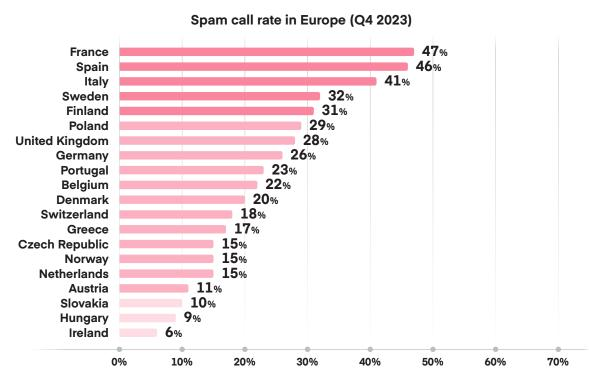
Indonesia leads the world with a 61% spam rate. Hong Kong has the highest proportion of fraud calls in the region





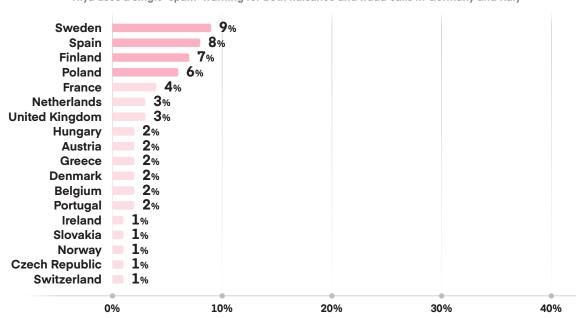
Europe

France and Spain have the highest spam rates in Europe, while Sweden has the highest proportion of fraud calls



Fraud call rate in Europe (Q4 2023)

*Hiya uses a single 'spam' warning for both nuisance and fraud calls in Germany and Italy



SOLUTION

How carriers can fight back against spam

Hiya Protect is a complete call protection solution that enables mobile carriers to protect their subscribers by blocking fraud calls and labeling nuisance calls. It is used by carriers, device manufacturers, and network providers who are looking to create a differentiated voice offering and increase customer satisfaction.

Hiya Protect is powered by the industry's largest and most comprehensive real-time data set, with call event data from more than 250 million users worldwide.

Hiya Protect uses Adaptive AI, the industry's only self-learning spam protection system that adjusts to the latest fraud and nuisance calls. Unlike other solutions, it uses a multi-layer approach to analyze every aspect of a phone call, from the phone number to the call recipient, the enterprise making the call, and the characteristics of the call itself.

Working with Hiya, carriers can meet regulatory requirements designed to protect users from malicious phone calls. Hiya regularly works alongside carriers in conversations with regulatory bodies around the world to ensure that provided capabilities meet or exceed both existing and emerging regulations. This includes the FCC in the US, CRTC in Canada, and Ofcom in the UK.

For more information about Hiya Protect, visit our website, or send us a message.

Individuals who don't have network-based protection through their mobile carrier or device manufacturer can download the Hiya mobile app to their smartphone.

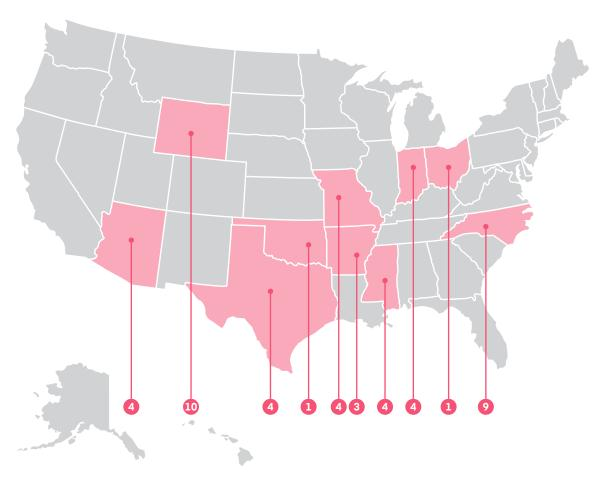
Section two

Top 10 US states

Spam call rates in Q4

Not only is Hiya able to measure spam rates in countries around the world, but user data also reveals which US states get the most — and least — spam calls.

Spam rates in this section are per capita: based on the number of residents in each state. Data comes from the Hiya mobile app, from users who have provided their US area code. States with fewer than 1,000 active users were not included.



- Oklahoma 28%
- 1 Ohio 28%
- 3 Arkansas 27%
- Missouri 26%
- 4 Indiana 26%

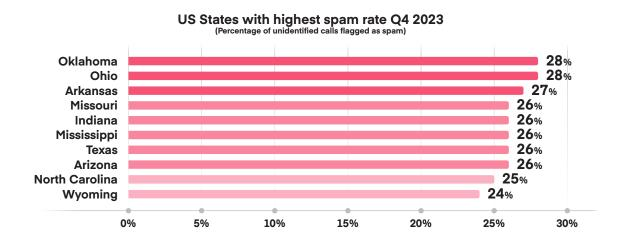
- 4 Mississippi 26%
- 4 Texas 26%
- Arizona 26%
- North Carolina 25%
- Wyoming 24%

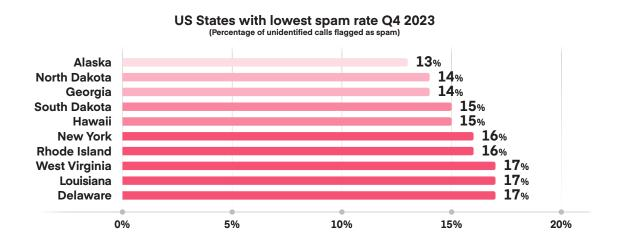
Spam call rates in Q4

US states with the highest and lowest spam rates

If you hate getting spam calls, don't move to Oklahoma or Ohio. They have the highest spam rates in the US, at 28%. Not far behind is Arkansas, with a spam rate of 27%. If you don't mind the cold, you may consider moving to Alaska. Its spam rate is 13%, less than half the rate of Oklahoma.

Figures below represent the percentage of unwanted calls from non-contacts, which are calls placed from numbers that are not in an individual's local address book.





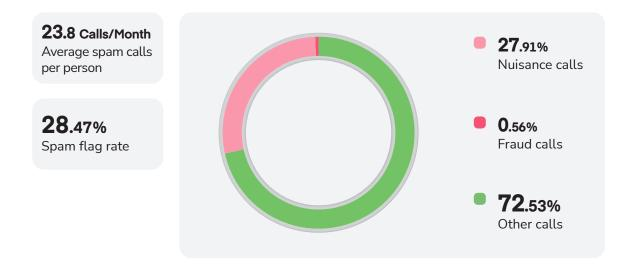
Oklahoma

POPULATION

3.99 million

REGULATOR

FCC 9



Oklahoma tops the US with highest spam rate

In Q4, Oklahoma had the highest spam rate among the 50 US states. It bumped off New Hampshire, which held the top spot last quarter.

According to the Federal Trade Commission, imposter scams are the most commonly reported type of fraud in Oklahoma. Many scams fall under that general category, but the FTC also lists other scams reported by residents of Oklahoma. Those include healthcare scams and fraud relating to internet/phone/mobile services, investments, and sweepstakes/lotteries.

In November, a county sheriff's office in Oklahoma issued a warning to citizens about ongoing Medicare scam calls. It states that Medicare numbers are often more valuable to criminals than credit card or Social Security numbers. Convincing a victim to reveal their Medicare number allows criminals to bill Medicare for false medical services or supplies.

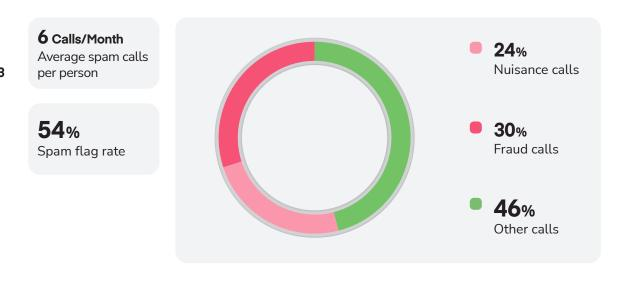
Section three

Spam calls by country

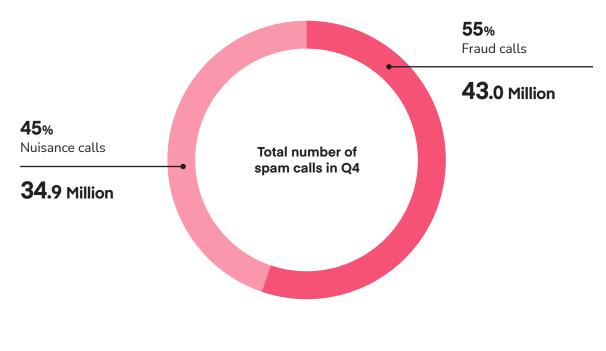
Argentina

PERIOD

Q4Oct 2023 - Dec 2023



55% of all spam calls in Q4 were labeled as fraud



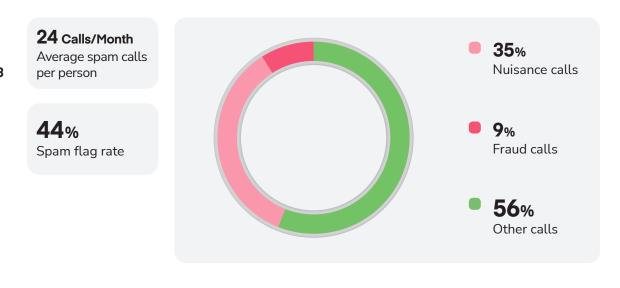
Spam ratios represent the number of unwanted calls from "non-contacts," which are calls placed from numbers that are not in an individual's local address book.

Source: Samsung Smart Call users in Argentina

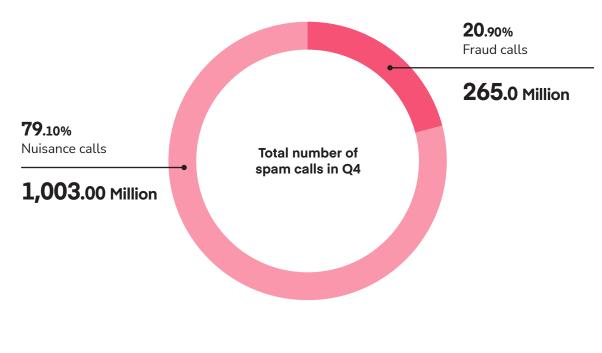
Brazil

PERIOD

Q4Oct 2023 - Dec 2023



20% of all spam calls in Q4 were labeled as fraud



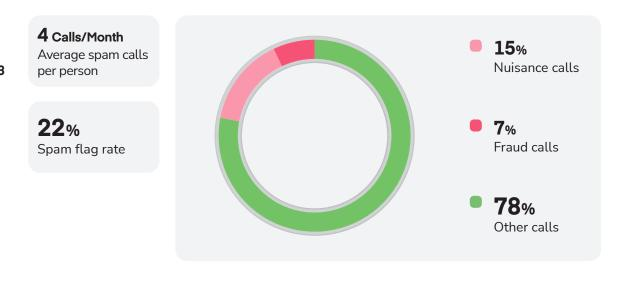
Spam ratios represent the number of unwanted calls from "non-contacts," which are calls placed from numbers that are not in an individual's local address book.

Source: Samsung Smart Call users in Brazil

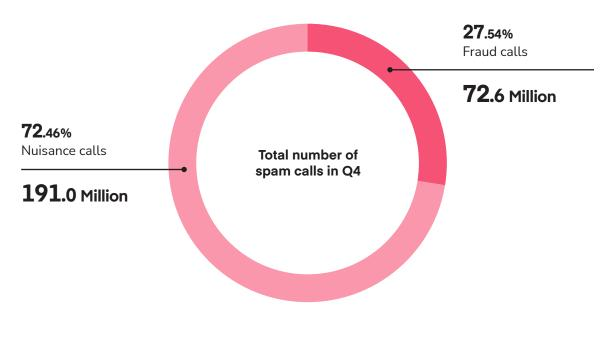
Canada

PERIOD

Q4Oct 2023 - Dec 2023



27% of all spam calls in Q4 were labeled as fraud



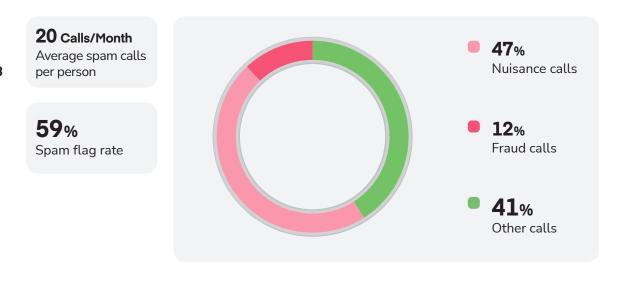
Spam ratios represent the number of unwanted calls from "non-contacts," which are calls placed from numbers that are not in an individual's local address book.

Source: Samsung Smart Call users in Canada

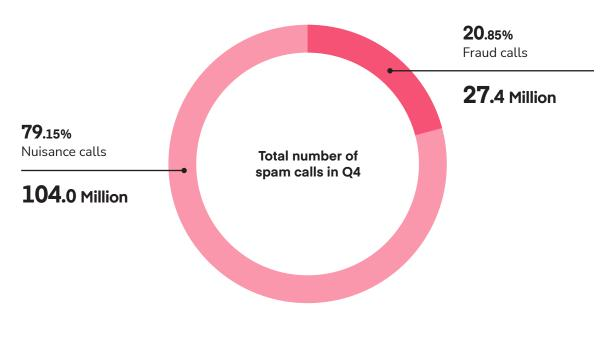
Chile

PERIOD

Q4Oct 2023 - Dec 2023



20% of all spam calls in Q4 were labeled as fraud



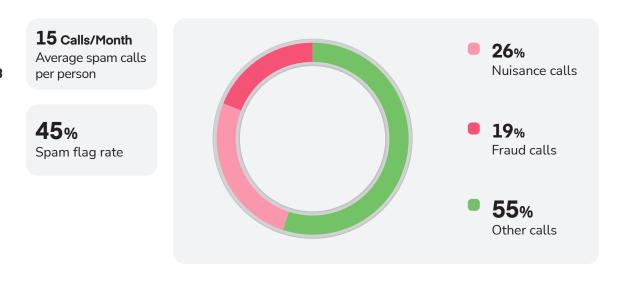
Spam ratios represent the number of unwanted calls from "non-contacts," which are calls placed from numbers that are not in an individual's local address book.

Source: Samsung Smart Call users in Chile

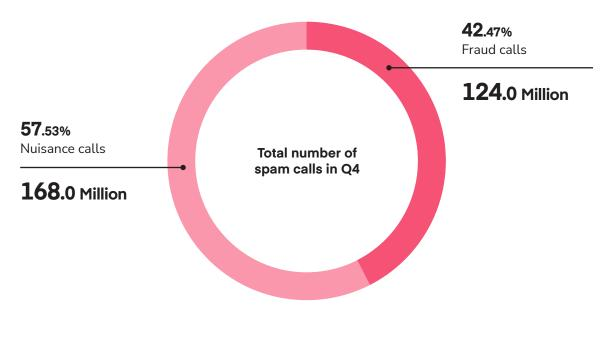
Mexico

PERIOD

Q4Oct 2023 - Dec 2023



42% of all spam calls in Q4 were labeled as fraud



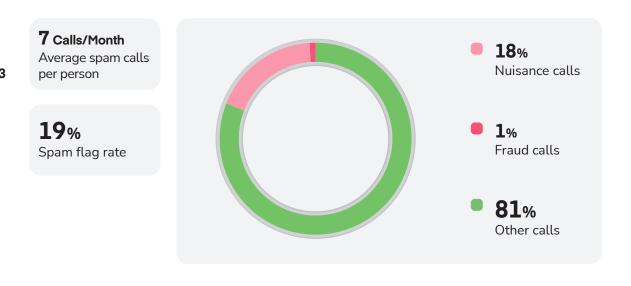
Spam ratios represent the number of unwanted calls from "non-contacts," which are calls placed from numbers that are not in an individual's local address book.

Source: Samsung Smart Call users in Mexico

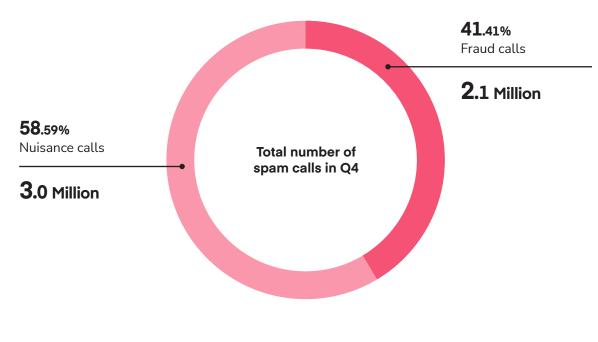
Peru

PERIOD

Q4Oct 2023 - Dec 2023



41% of all spam calls in Q4 were labeled as fraud



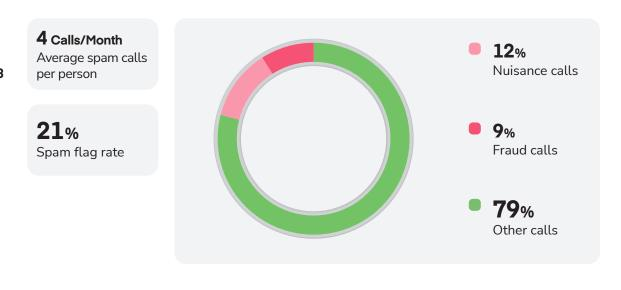
Spam ratios represent the number of unwanted calls from "non-contacts," which are calls placed from numbers that are not in an individual's local address book.

Source: Samsung Smart Call users in Peru

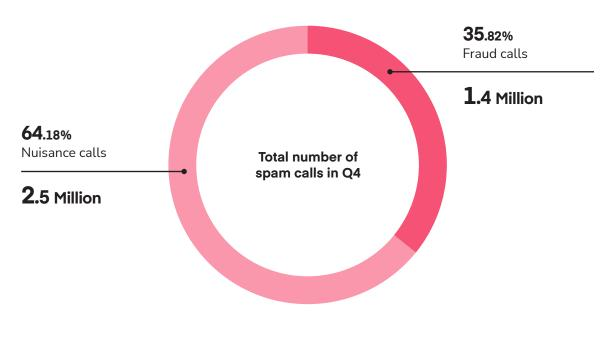
Puerto Rico

PERIOD

Q4Oct 2023 - Dec 2023



35% of all spam calls in Q4 were labeled as fraud



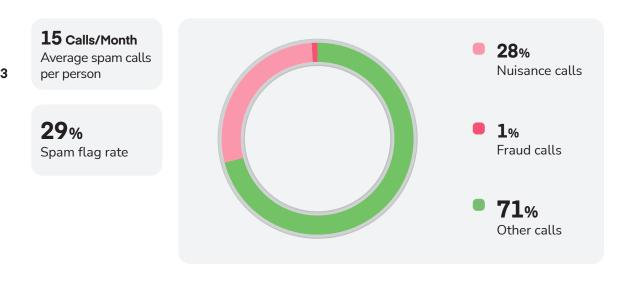
Spam ratios represent the number of unwanted calls from "non-contacts," which are calls placed from numbers that are not in an individual's local address book.

Source: Samsung Smart Call users in Puerto Rico

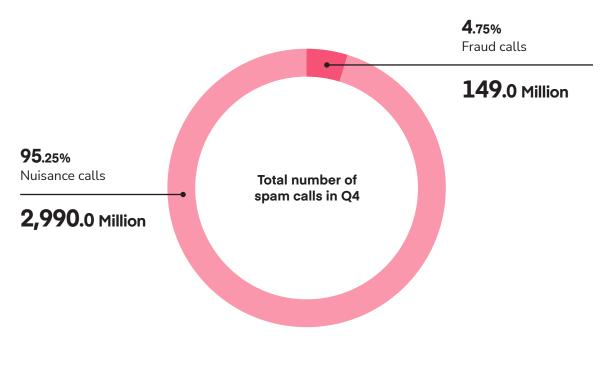
United States

PERIOD

Q4Oct 2023 - Dec 2023



4% of all spam calls in Q4 were labeled as fraud



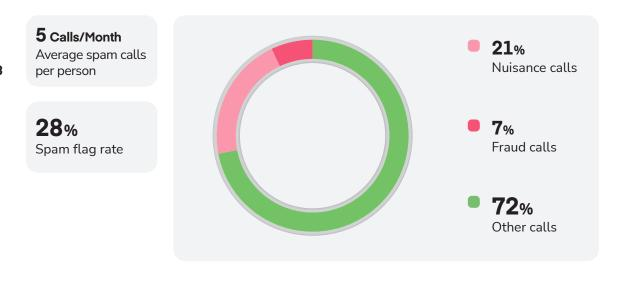
Spam ratios represent the number of unwanted calls from "non-contacts," which are calls placed from numbers that are not in an individual's local address book.

Source: Samsung Smart Call users in United States

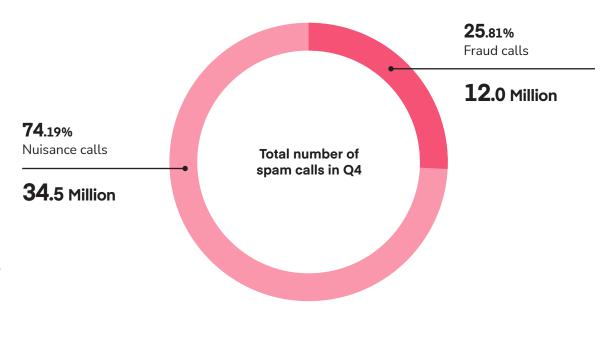
Australia

PERIOD

Q4Oct 2023 - Dec 2023



25% of all spam calls in Q4 were labeled as fraud



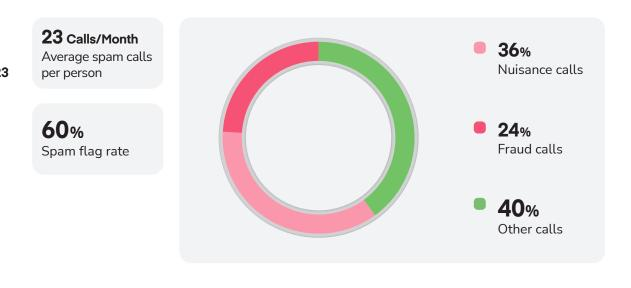
Spam ratios represent the number of unwanted calls from "non-contacts," which are calls placed from numbers that are not in an individual's local address book.

Source: Samsung Smart Call users in Australia

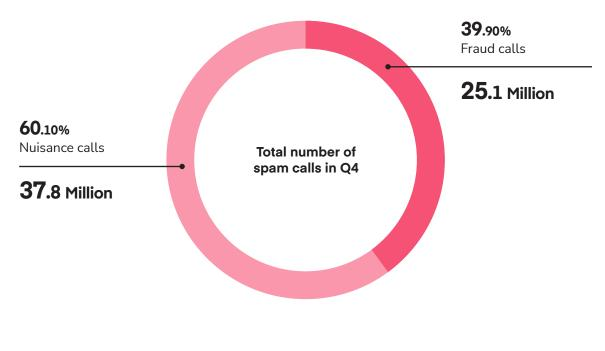
Hong Kong

PERIOD

Q4Oct 2023 - Dec 2023



39% of all spam calls in Q4 were labeled as fraud



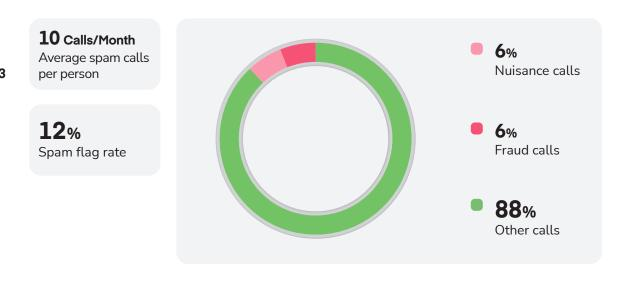
Spam ratios represent the number of unwanted calls from "non-contacts," which are calls placed from numbers that are not in an individual's local address book.

Source: Samsung Smart Call users in Hong Kong

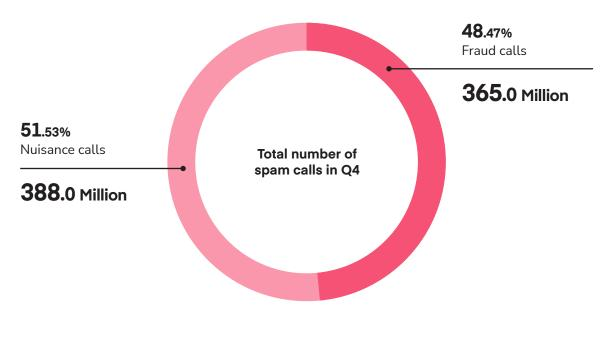
India

PERIOD

Q4Oct 2023 - Dec 2023



48% of all spam calls in Q4 were labeled as fraud



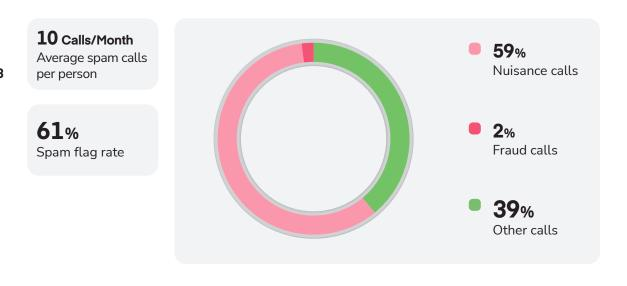
Spam ratios represent the number of unwanted calls from "non-contacts," which are calls placed from numbers that are not in an individual's local address book.

Source: Samsung Smart Call users in India

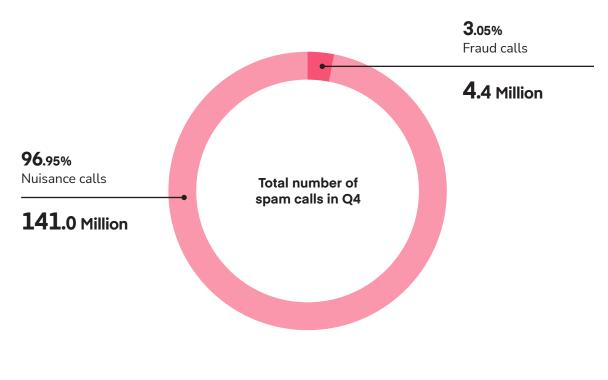
Indonesia

PERIOD

Q4Oct 2023 - Dec 2023



3% of all spam calls in Q4 were labeled as fraud



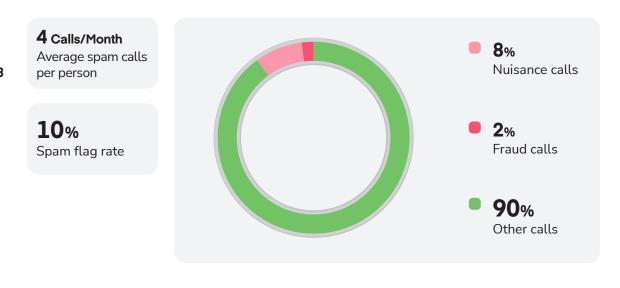
Spam ratios represent the number of unwanted calls from "non-contacts," which are calls placed from numbers that are not in an individual's local address book.

Source: Samsung Smart Call users in Indonesia

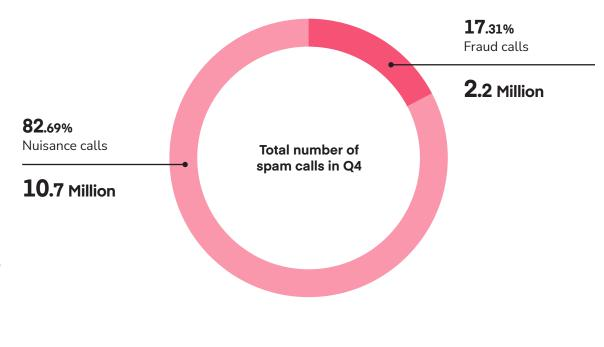
Israel

PERIOD

Q4Oct 2023 - Dec 2023



17% of all spam calls in Q4 were labeled as fraud



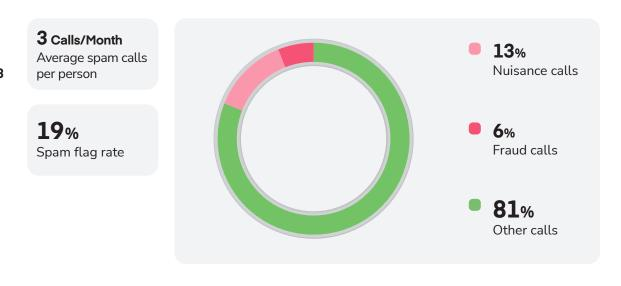
Spam ratios represent the number of unwanted calls from "non-contacts," which are calls placed from numbers that are not in an individual's local address book.

Source: Samsung Smart Call users in Israel

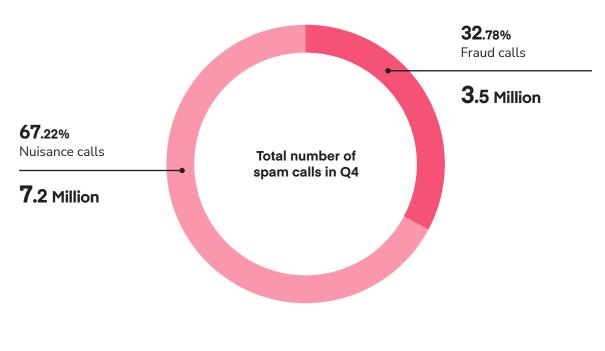
Malaysia

PERIOD

Q4Oct 2023 - Dec 2023



32% of all spam calls in Q4 were labeled as fraud



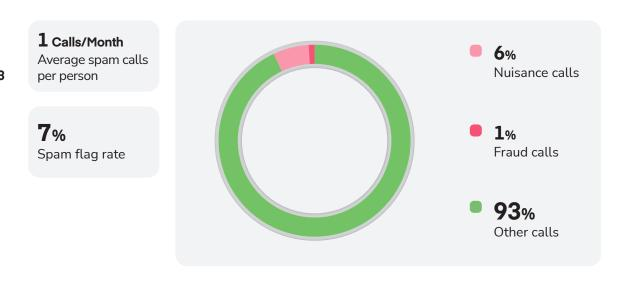
Spam ratios represent the number of unwanted calls from "non-contacts," which are calls placed from numbers that are not in an individual's local address book.

Source: Samsung Smart Call users in Malaysia

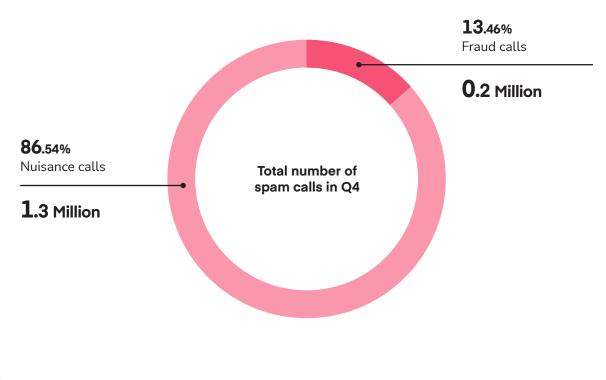
New Zealand

PERIOD

Q4Oct 2023 - Dec 2023



13% of all spam calls in Q4 were labeled as fraud



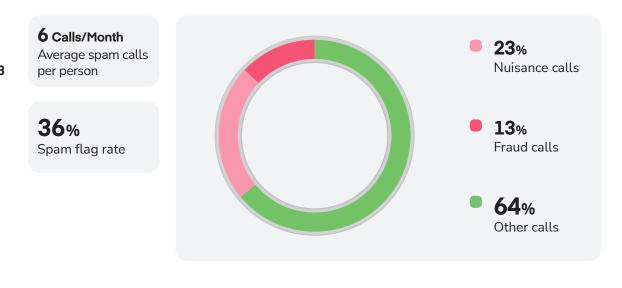
Spam ratios represent the number of unwanted calls from "non-contacts," which are calls placed from numbers that are not in an individual's local address book.

Source: Samsung Smart Call users in New Zealand

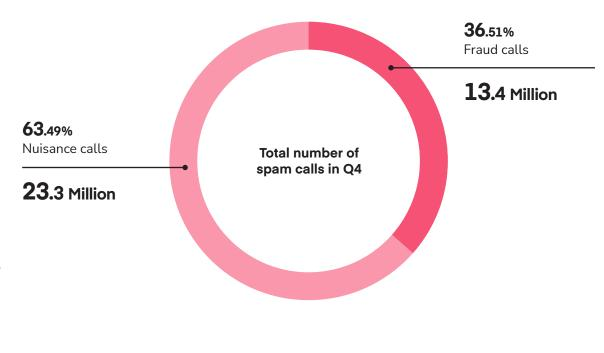
Philippines

PERIOD

Q4Oct 2023 - Dec 2023



36% of all spam calls in Q4 were labeled as fraud



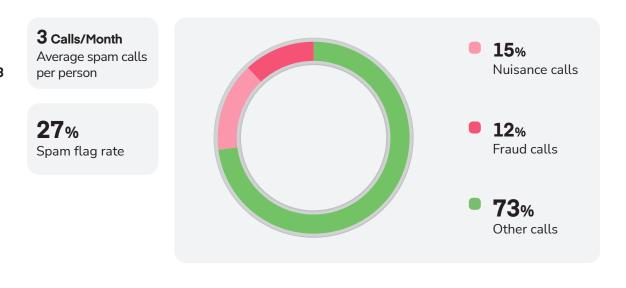
Spam ratios represent the number of unwanted calls from "non-contacts," which are calls placed from numbers that are not in an individual's local address book.

Source: Samsung Smart Call users in Philippines

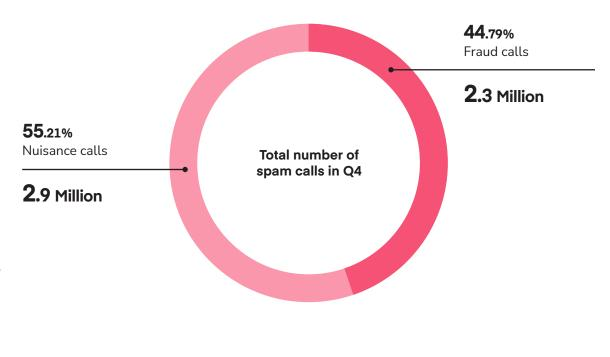
Singapore

PERIOD

Q4Oct 2023 - Dec 2023



44% of all spam calls in Q4 were labeled as fraud



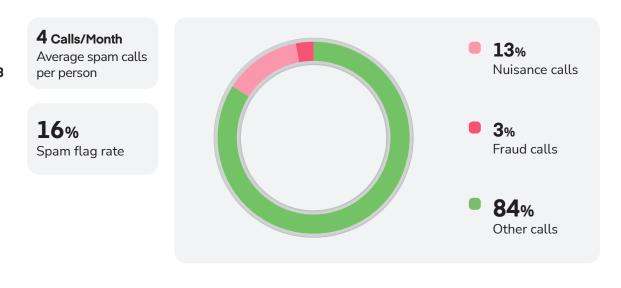
Spam ratios represent the number of unwanted calls from "non-contacts," which are calls placed from numbers that are not in an individual's local address book.

Source: Samsung Smart Call users in Singapore

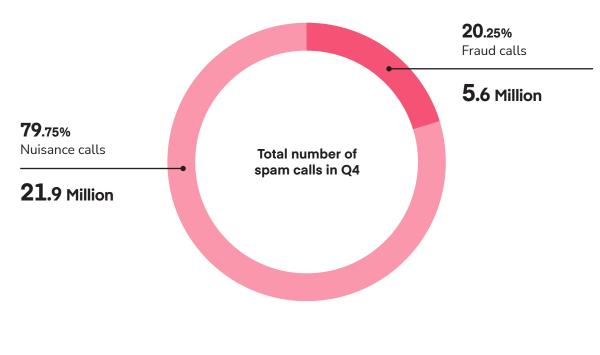
Thailand

PERIOD

Q4Oct 2023 - Dec 2023



20% of all spam calls in Q4 were labeled as fraud



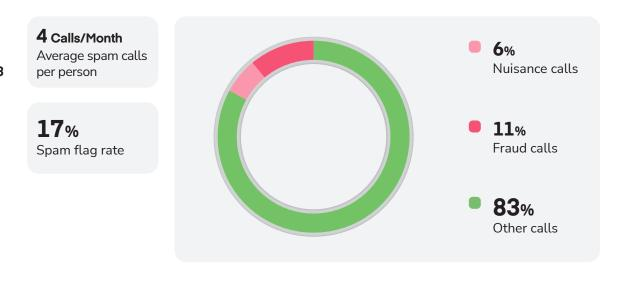
Spam ratios represent the number of unwanted calls from "non-contacts," which are calls placed from numbers that are not in an individual's local address book.

Source: Samsung Smart Call users in Thailand

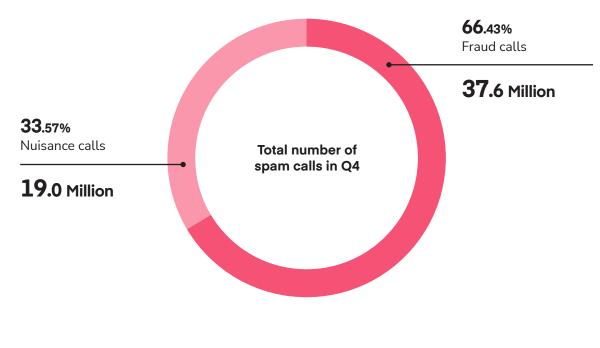
Turkey

PERIOD

Q4Oct 2023 - Dec 2023



66% of all spam calls in Q4 were labeled as fraud



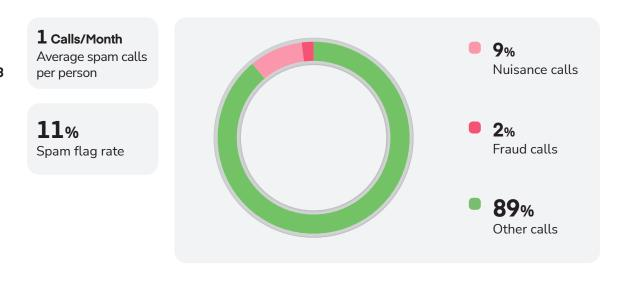
Spam ratios represent the number of unwanted calls from "non-contacts," which are calls placed from numbers that are not in an individual's local address book.

Source: Samsung Smart Call users in Turkey

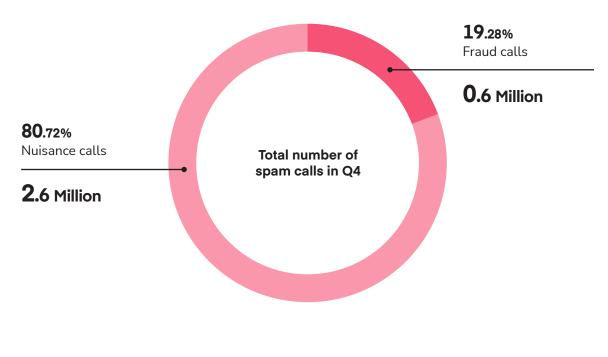
Austria

PERIOD

Q4Oct 2023 - Dec 2023



19% of all spam calls in Q4 were labeled as fraud



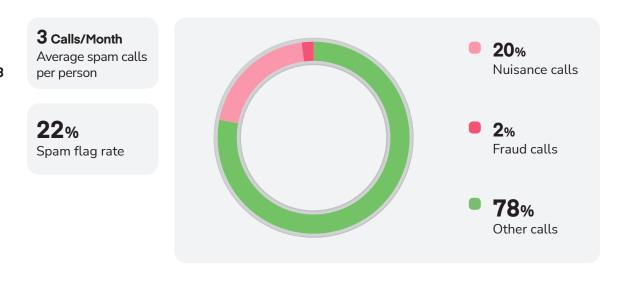
Spam ratios represent the number of unwanted calls from "non-contacts," which are calls placed from numbers that are not in an individual's local address book.

Source: Samsung Smart Call users in Austria

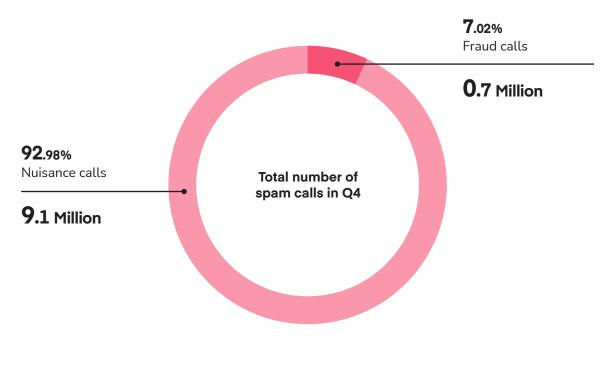
Belgium

PERIOD

Q4Oct 2023 - Dec 2023



7% of all spam calls in Q4 were labeled as fraud



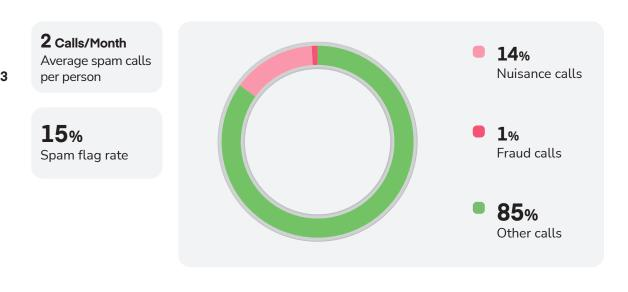
Spam ratios represent the number of unwanted calls from "non-contacts," which are calls placed from numbers that are not in an individual's local address book.

Source: Samsung Smart Call users in Belgium

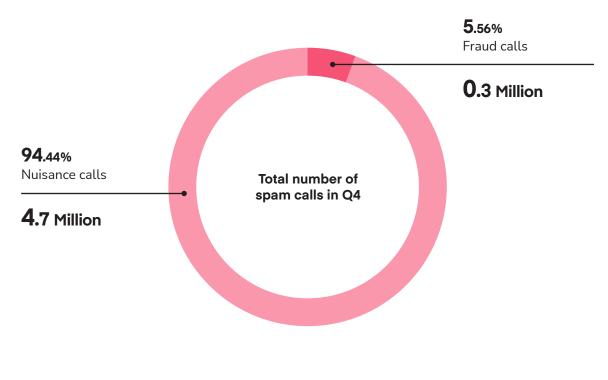
Czech Republic

PERIOD

Q4 Oct 2023 - Dec 2023



5% of all spam calls in Q4 were labeled as fraud



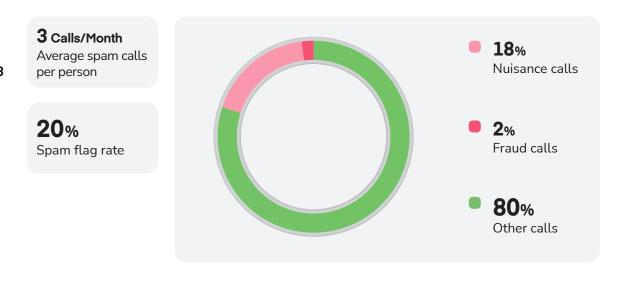
Spam ratios represent the number of unwanted calls from "non-contacts," which are calls placed from numbers that are not in an individual's local address book.

Samsung Smart Call users in Czech Republic

Denmark

PERIOD

Q4Oct 2023 - Dec 2023



9% of all spam calls in Q4 were labeled as fraud



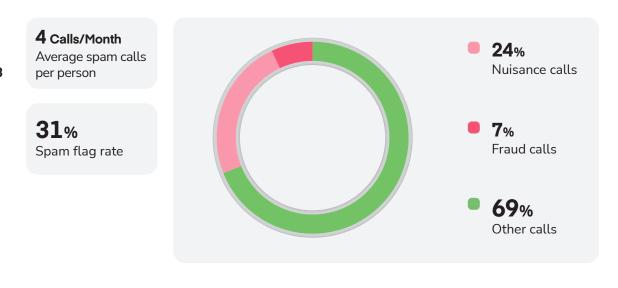
Spam ratios represent the number of unwanted calls from "non-contacts," which are calls placed from numbers that are not in an individual's local address book.

Source: Samsung Smart Call users in Denmark

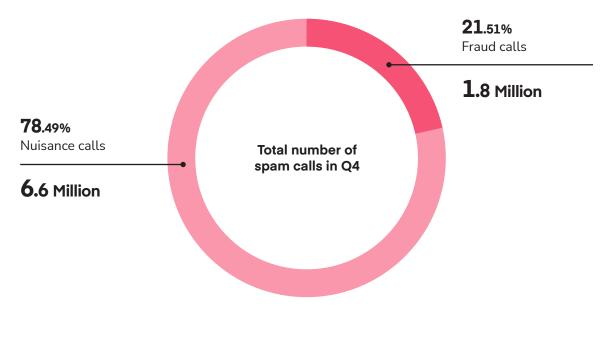
Finland

PERIOD

Q4Oct 2023 - Dec 2023



21% of all spam calls in Q4 were labeled as fraud



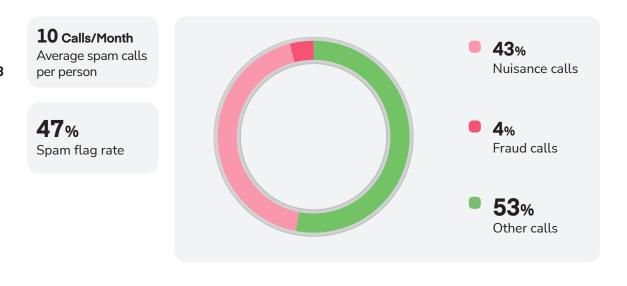
Spam ratios represent the number of unwanted calls from "non-contacts," which are calls placed from numbers that are not in an individual's local address book.

Source: Samsung Smart Call users in Finland

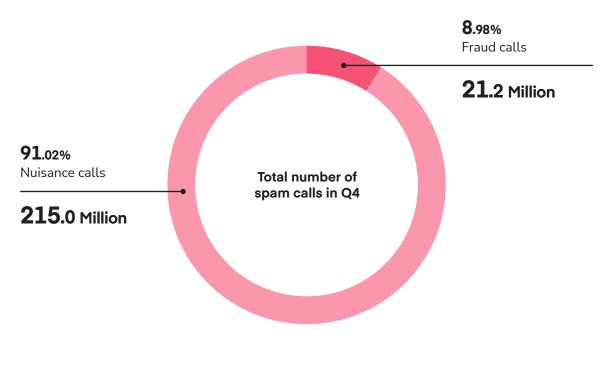
France

PERIOD

Q4Oct 2023 - Dec 2023



8% of all spam calls in Q4 were labeled as fraud



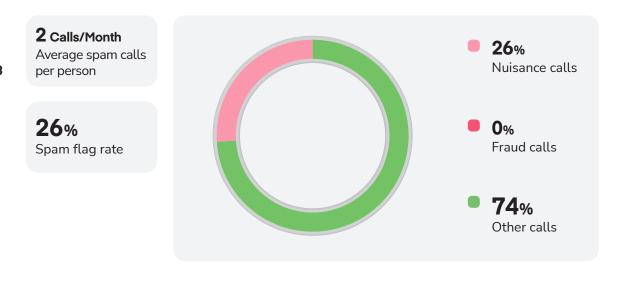
Spam ratios represent the number of unwanted calls from "non-contacts," which are calls placed from numbers that are not in an individual's local address book.

Source: Samsung Smart Call users in France

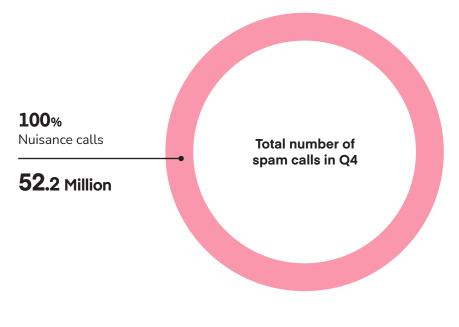
Germany

PERIOD

Q4Oct 2023 - Dec 2023



0% of all spam calls in Q4 were labeled as fraud



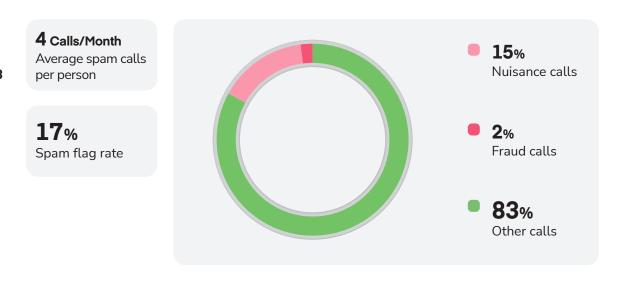
from numbers that are not in an individual's local address book. Source: Samsung Smart Call users

Spam ratios represent the number of unwanted calls from "non-contacts," which are calls placed

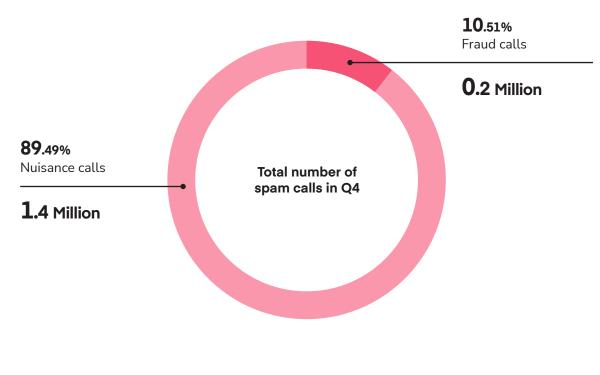
Greece

PERIOD

Q4Oct 2023 - Dec 2023



10% of all spam calls in Q4 were labeled as fraud



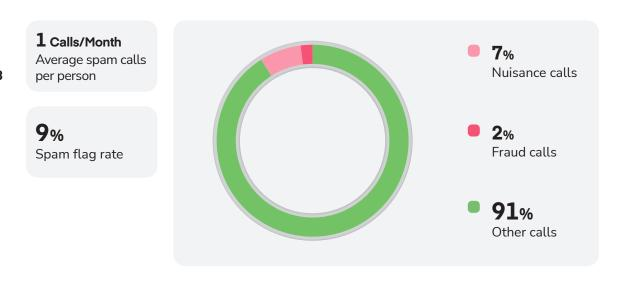
Spam ratios represent the number of unwanted calls from "non-contacts," which are calls placed from numbers that are not in an individual's local address book.

Source: Samsung Smart Call users in Greece

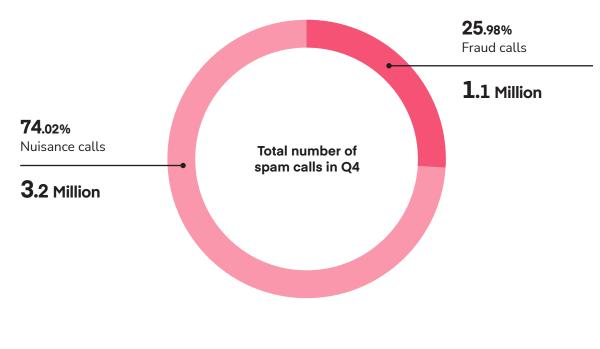
Hungary

PERIOD

Q4Oct 2023 - Dec 2023



25% of all spam calls in Q4 were labeled as fraud



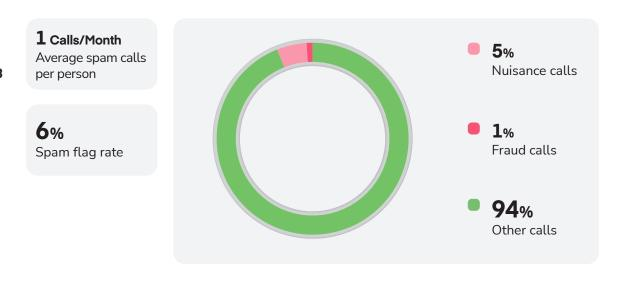
Spam ratios represent the number of unwanted calls from "non-contacts," which are calls placed from numbers that are not in an individual's local address book.

Source: Samsung Smart Call users in Hungary

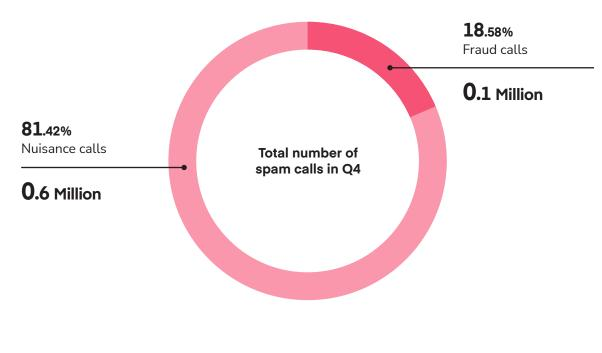
Ireland

PERIOD

Q4Oct 2023 - Dec 2023



18% of all spam calls in Q4 were labeled as fraud



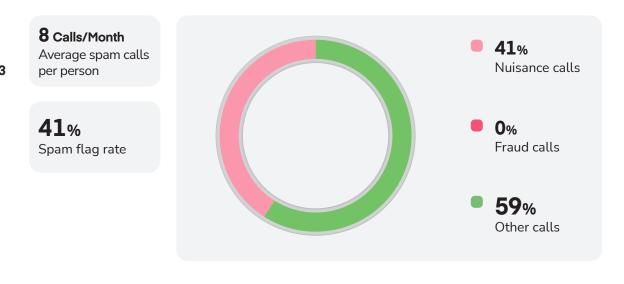
Spam ratios represent the number of unwanted calls from "non-contacts," which are calls placed from numbers that are not in an individual's local address book.

Source: Samsung Smart Call users in Ireland

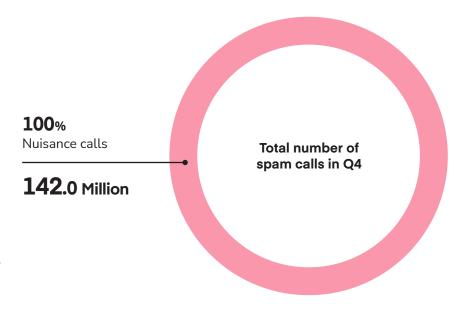
Italy

PERIOD

Q4Oct 2023 - Dec 2023



0% of all spam calls in Q4 were labeled as fraud



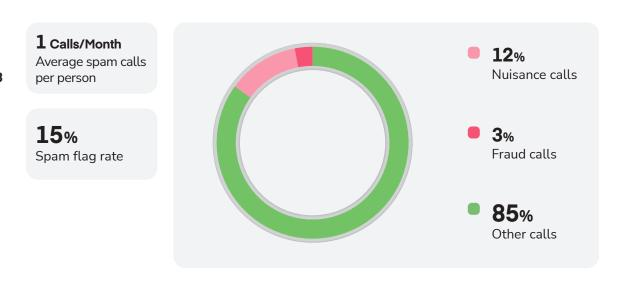
Spam ratios represent the number of unwanted calls from "non-contacts," which are calls placed from numbers that are not in an individual's local address book.

Source: Samsung Smart Call users in Italy

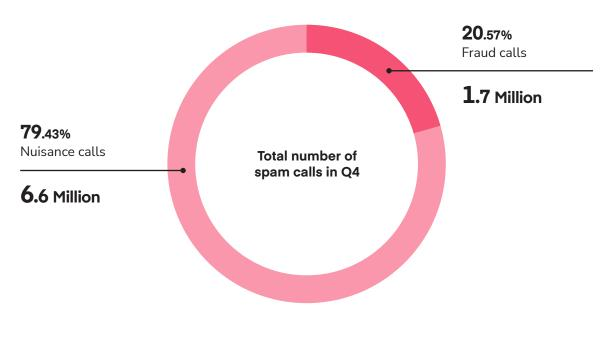
Netherlands

PERIOD

Q4Oct 2023 - Dec 2023



20% of all spam calls in Q4 were labeled as fraud



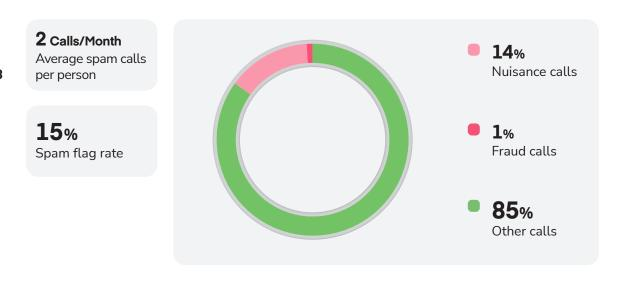
Spam ratios represent the number of unwanted calls from "non-contacts," which are calls placed from numbers that are not in an individual's local address book.

Source: Samsung Smart Call users in Netherlands

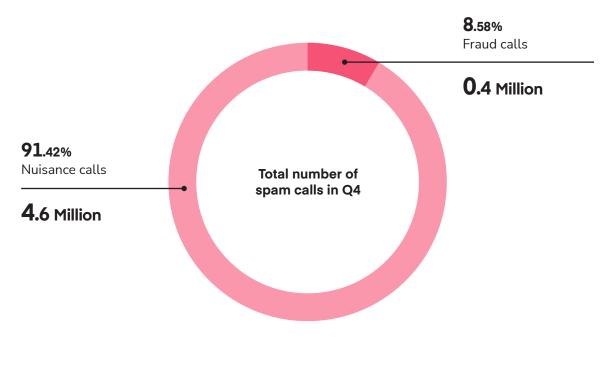
Norway

PERIOD

Q4Oct 2023 - Dec 2023



8% of all spam calls in Q4 were labeled as fraud



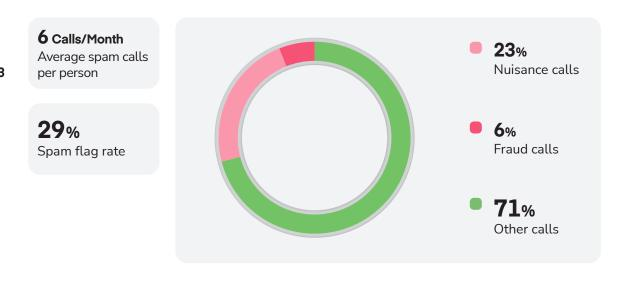
Spam ratios represent the number of unwanted calls from "non-contacts," which are calls placed from numbers that are not in an individual's local address book.

Source: Samsung Smart Call users in Norway

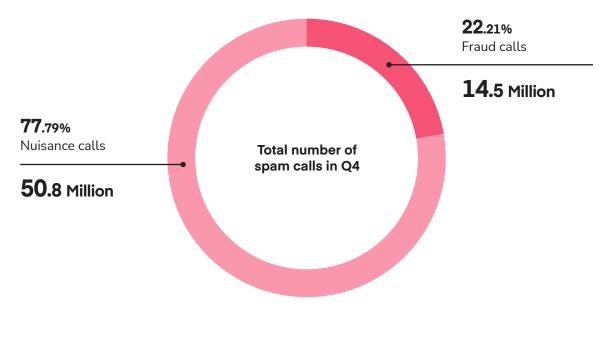
Poland

PERIOD

Q4Oct 2023 - Dec 2023



22% of all spam calls in Q4 were labeled as fraud



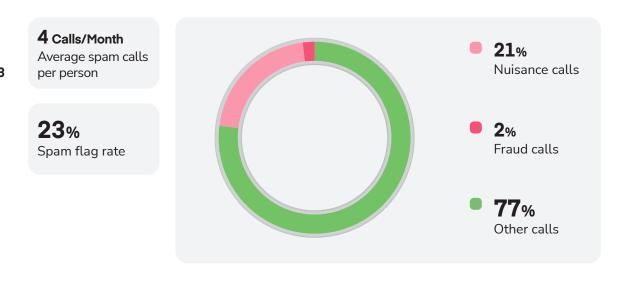
Spam ratios represent the number of unwanted calls from "non-contacts," which are calls placed from numbers that are not in an individual's local address book.

Source: Samsung Smart Call users in Poland

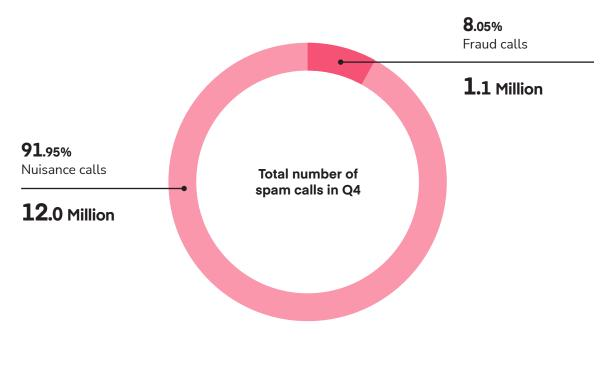
Portugal

PERIOD

Q4Oct 2023 - Dec 2023



8% of all spam calls in Q4 were labeled as fraud



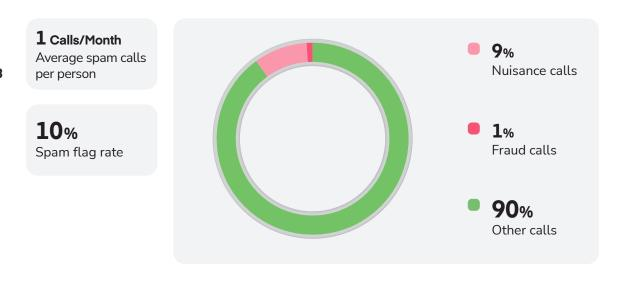
Spam ratios represent the number of unwanted calls from "non-contacts," which are calls placed from numbers that are not in an individual's local address book.

Source: Samsung Smart Call users in Portugal

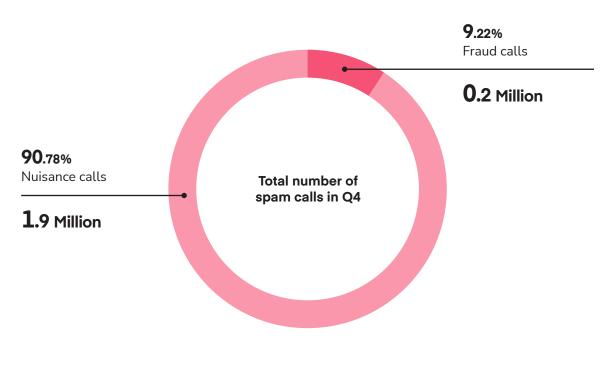
Slovakia

PERIOD

Q4Oct 2023 - Dec 2023



9% of all spam calls in Q4 were labeled as fraud



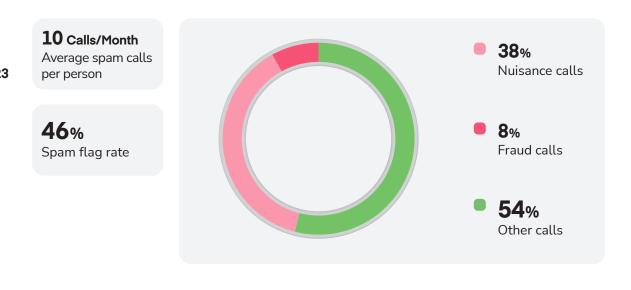
Spam ratios represent the number of unwanted calls from "non-contacts," which are calls placed from numbers that are not in an individual's local address book.

Source: Samsung Smart Call users in Slovakia

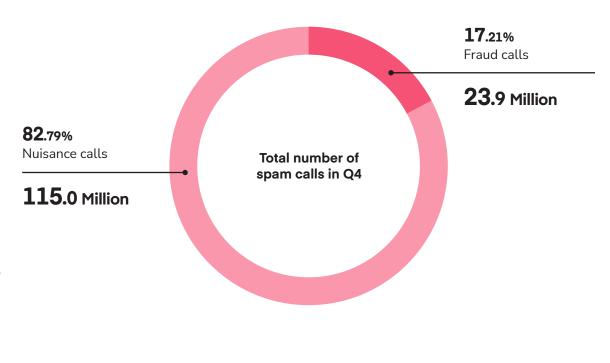
Spain

PERIOD

Q4Oct 2023 - Dec 2023



17% of all spam calls in Q4 were labeled as fraud



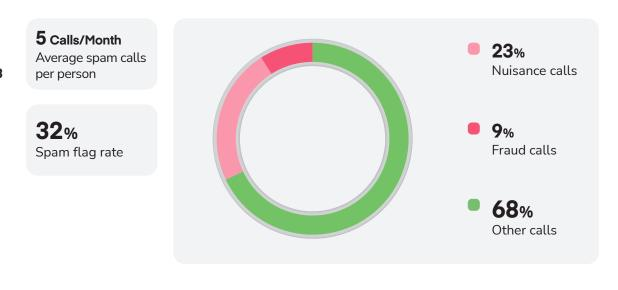
Spam ratios represent the number of unwanted calls from "non-contacts," which are calls placed from numbers that are not in an individual's local address book.

Source: Samsung Smart Call users in Spain

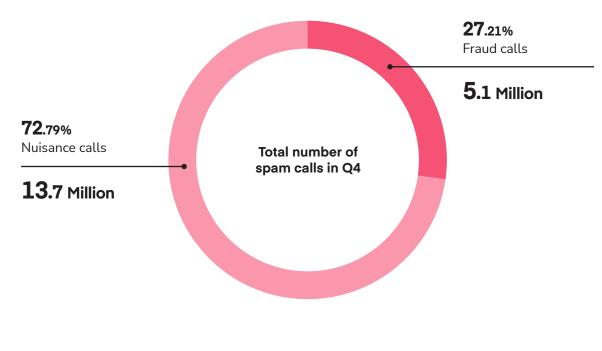
Sweden

PERIOD

Q4Oct 2023 - Dec 2023



27% of all spam calls in Q4 were labeled as fraud



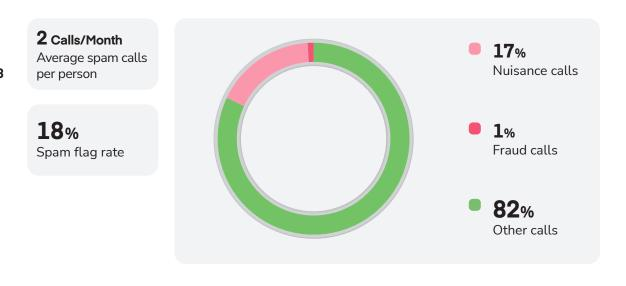
Spam ratios represent the number of unwanted calls from "non-contacts," which are calls placed from numbers that are not in an individual's local address book.

Source: Samsung Smart Call users in Sweden

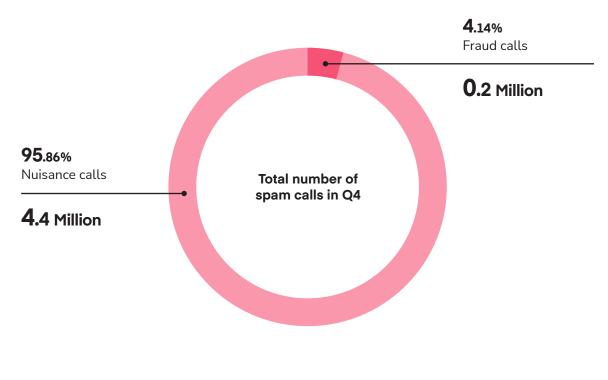
Switzerland

PERIOD

Q4Oct 2023 - Dec 2023



4% of all spam calls in Q4 were labeled as fraud



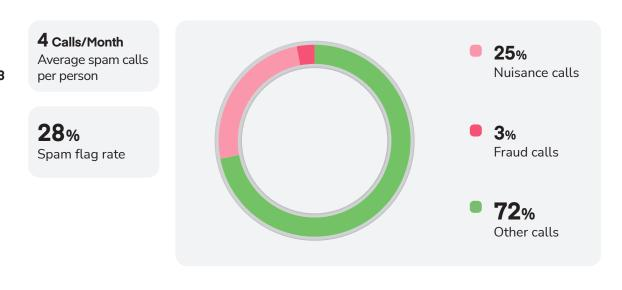
Spam ratios represent the number of unwanted calls from "non-contacts," which are calls placed from numbers that are not in an individual's local address book.

Source: Samsung Smart Call users in Switzerland

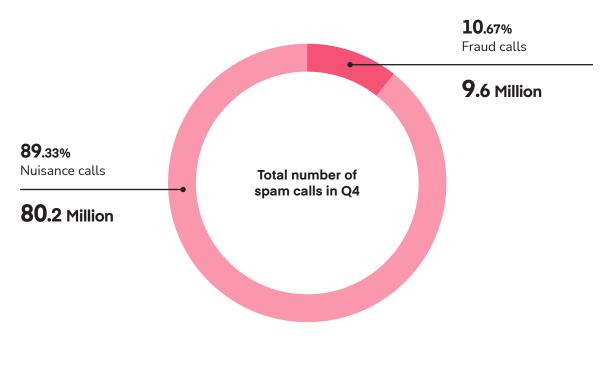
United Kingdom

PERIOD

Q4Oct 2023 - Dec 2023



10% of all spam calls in Q4 were labeled as fraud



Spam ratios represent the number of unwanted calls from "non-contacts," which are calls placed from numbers that are not in an individual's local address book.

Source: Samsung Smart Call users in United Kingdom





ABOUT HIYA

Hiya is trusted by global businesses, carriers and consumers to provide secure, engaging connections and stop unwanted calls. Built on the world's leading Voice Security Platform, Hiya connects businesses with their customers, helps carriers secure their networks, and protects people from spam and fraud calls.

Hiya's leading SaaS applications, Hiya Connect and Hiya Protect, improve the voice experience with trust, identity and intelligence. Powering call protection and identity services for AT&T, EE, Samsung, Ericsson and more, Hiya Protect outsmarts sophisticated scammers with machine-trained trust models and makes voice more intelligent via real-time, global analytics. With a reach of hundreds of millions of users worldwide, Hiya Connect enables enterprises to deliver an unsurpassed, differentiated customer experience through secure and branded calls, and optimizes business results with call performance intelligence.